

PS110 |

OPERATING SPECIFICATIONS

premier series shower set



FEATURES

Solid Brass 3-Outlets

INCLUDES

F903B-55TK F907-51 F907-75 F703-6

OPERATING PRESSURE

Minimum: 15 psi Maximum: 75 psi

Above 90psi it may be necessary to install a pressure reducer

OPERATING TEMPERATURE

Maximum: 176°

FLOW CAPACITY

Handshower: 1.8 USGPM Shower Heads: 1.8 USGPM

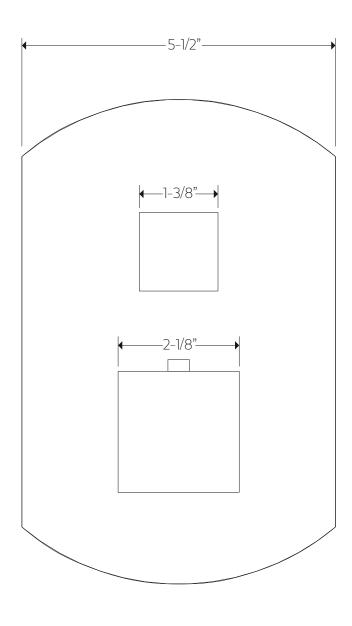
APPROVAL

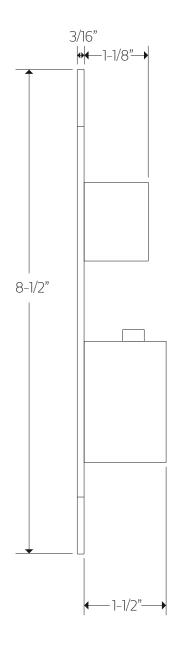




PRODUCT DIMENSIONS

premier series shower set for trim kit



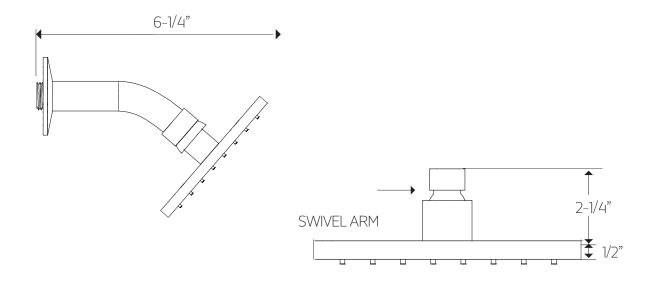


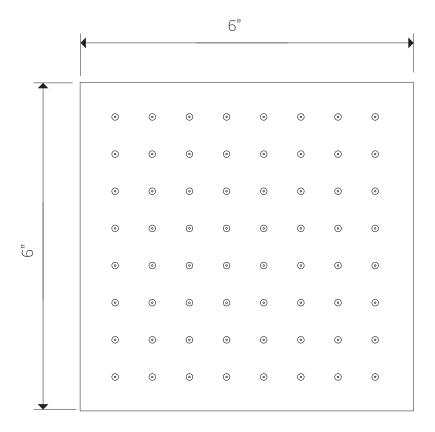


PRODUCT DIMENSIONS

premier series shower set

for angled shower head



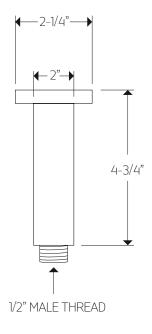


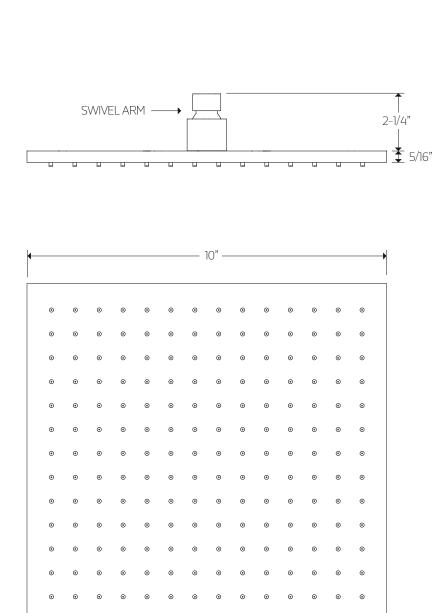


PRODUCT DIMENSIONS

premier series shower set

for ceiling mount shower head







PRODUCT DIMENSIONS

premier series shower set for handshower

