fluid Innovative fixtures for life

Specifications

- Metal construction for durability and reliability
- Pressure balancing volume control with 3-way diverter with shut off or sharing
- Max-temperature limit stop for added safety
- Integral stop check valves for easy maintenance
- 3-function hand shower and slide rail with wall outlet
- 8" round shower head with 6" shower arm
- 8" tube tub spout with quick connection
- Requires pressure balancing valve with shut off F1003B or F1003B-PEX or F1003B-PEX-W or
- Requires pressure balancing valve with sharing F1003B-SHARE or F1003B-SHARE-PEX or F1003B-SHARE-PEX-W
- Valve package and trim package sold separately

Finish

- CP (Polished Chrome)
- BN (PVD Brushed Nickel)

Flow Rate

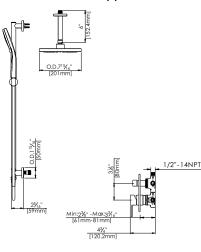
- Shower head and hand shower 1.8 gpm @ 60 psig
- Tub Spout 4.5 gpm @ 60 psig

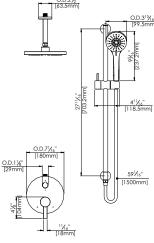
Codes and Standards

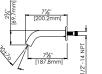
- ANSI/ASME A112.18.1
- CSA B125.1
- IAPMO / cUPC Listed

Warranty

- Limited Lifetime Faucet Warranty against material and manufacturing defects for residential use.
- 2 Year Limited Warranty on all industrial, commercial and business applications.









Customer Service: 1-800-460-7019 www.fluidfaucets.com

Sustainable Solutions

fluid Citi Series Tub, Shower and Hand Shower Trim Kit Model: F243009T

Includes: F1001T FP801013 FP601142-2PB FP605652 FP6024041 FA802 FP40120 FP6001006 FP6057034 FP6018008

Sleeve Tube and Cap Diverter Sleeve Round Cover Plate Round Diverter Handle Citi Handle Slide Rail with Wall Outlet 3-Function Round Hand Shower 60" Shower Hose 8" Tube Tub Spout Ceiling Shower Arm





Sustainable Solutions 8395 Riverbend Court, Burnaby, BC V3N 5E7, Canada

