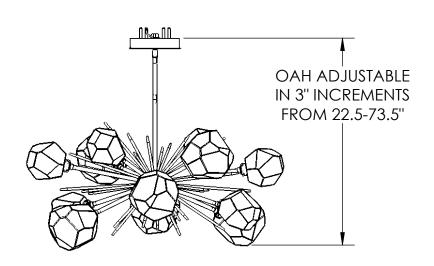
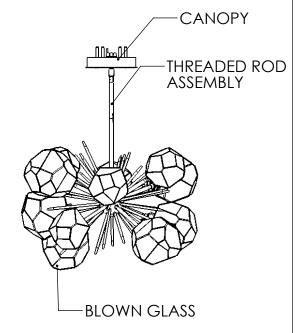
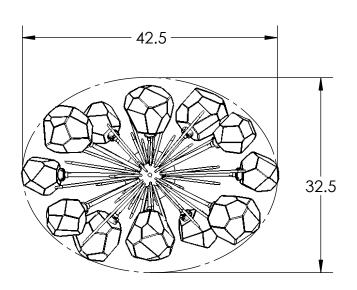
## **HAMMERTON**STUDIO<sup>®</sup>

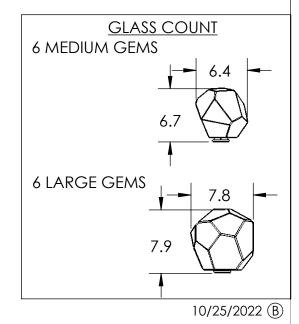
## SPECIFICATION DRAWING

Collection: GEM Product #: PLB0039-0D









All dimensions are shown in inches unless otherwise stated. Visit <u>hammertonstudio.com</u> for product options.

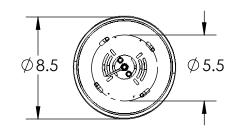
Mounting Packet: Z	Weight(lbs.):55	Electrical	Туре:	LED	CCT:	2700/3000
UL Location: DRY		Elec. Qty:	: 12	Wattage	e: 21 ՝	Voltage: 120
Finish: SEE WEBSITE FOR OPTIONS		Source Lu	mens:	Ambien	t:1565	Down:N/A
Top Diffuser: CLOSED GLASS		Dimmable: Forward/Reverse Phase To 1%				
Bottom Diffuser: CLOSED GLASS		CRI: 93	3+	Power Factor: >0.9		
All first year are at a level large part on are hand are first level with any Dimensions and year year up to 7/0"						

All fixtures created by Hammerton are handcrafted by artisans. Dimensions may vary up to 7/8".

© Copyright 2021. All rights in design, detail or invention of this drawing are reserved as the property of Hammerton. Any imitation or adaptation without written consent is strictly prohibited.

Hammerton Inc. 217 Wright Brothers Dr. Salt Lake City, UT 84116 (801)973-8095

Canopy Mounting Detail



MOUNTS TO BUILDING STRUCTURE