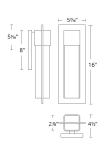
MIST Wall Sconce - Outdoor

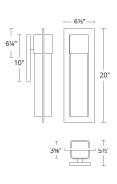
MODERN FORMS

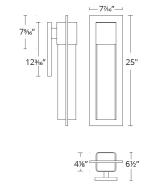
WS-W54016 / WS-W54020 / WS-W54025











PRODUCT DESCRIPTION

A contemporary outdoor sconce inspired by the handmade colonial era glass window panes. The seeded and hammered glass is captivatingly framed in black or bronze.

FEATURES

- Seeded, hammered blown glass is removable for easy, tooless cleaning
- ACLED driverless technology
- · Dimming: ELV
- Rated Life: 54,000 hours
- Color temp: 3000K
- CRI: 90

SPECIFICATIONS

Construction: Aluminum body with hammered seeded glass

Light Source: High output LED **Finish:** Black (BK), Bronze (BZ)

Fixture Type:

Project:

Location:

Catalog Number:

Standards: ETL & cETL, Wet Location listed, Title 24 Compliant

REPLACEMENT GLASS

Part#	Fixture
RPL-GLA-54016	WS-W54016
RPL-GLA-54020	WS-W54020
RPL-GLA-54025	WS-W54025

ORDER NUMBER

Model	Height	Wattage	Voltage	LED Lumens	Delivered Lumens	Finish
WS-W54016 WS-W54020 WS-W54025	16" 20" 25"	4W 8W 11W	120V	300 600 800	102 211 285	BZ Bronze BK Black

Example: WS-W54016-BK

modernforms.com Phone (800) 526.2588 Fax (800) 526.2585 Headquarters/Eastern Distribution Center 44 Harbor Park Drive Port Washington, NY 11050 **Central Distribution Center** 1600 Distribution Ct Lithia Springs, GA 30122 Western Distribution Center 1750 Archibald Avenue Ontario, CA 91760