# SAMUEL HEATH

### **Product Data Sheet**

Bathroom Accessories (Single Chassis Fixing)



N9531



N9532

N9535

N9537



N9534



N9538



N9541



## **Product Data Sheet**

Bathroom Accessories (Single Chassis Fixing)







N9531

N9532

N9534



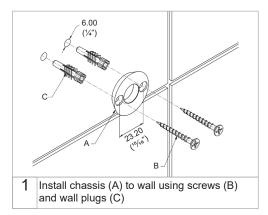
N9535

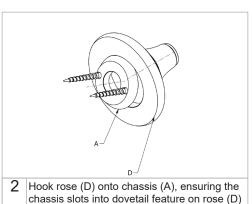
N9537

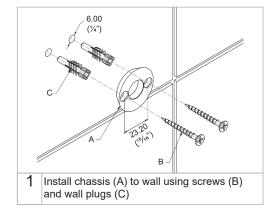


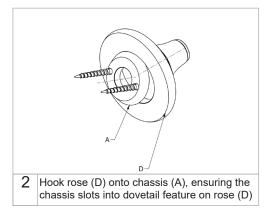


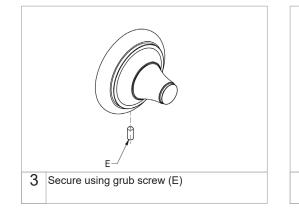
N9541











#### SAFETY NOTE

Prior to drilling into walls:

Check there are no hidden electrical wires, cables or water supply pipes with the aid of an electronic detector.

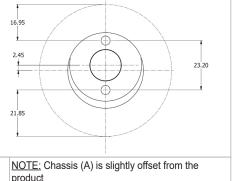
Note: Wall plugs supplied are only suitable for solid stone / brick walls. For plasterboard walls use specialist wall plugs. Seek advice from a specialist about the suitability of fixings to be used.

#### SAMUEL HEATH

Head Office and Customer Service Leopold Street Birmingham England B12 0UJ

T: +44 (0)121 766 4200 F: +44 (0)121 772 3334

Info@samuel-heath.com www.samuel-heath.com



**US Customer Service** 

Federal I.D. No. 58-1504682

www.samuel-heath.com/us

#### SAFETY NOTE

Prior to drilling into walls: Check there are no hidden electrical wires, cables or water supply pipes with the aid of an electronic detector.

3 Secure using grub screw (E)

Note: Wall plugs supplied are only suitable for solid stone / brick walls. For plasterboard walls use specialist wall plugs. Seek advice from a specialist about the suitability of fixings to be used.

SAMUEL HEATH Head Office and Customer Service Leopold Street Birmingham England B12 0UJ

T: +44 (0)121 766 4200 F: +44 (0)121 772 3334

Info@samuel-heath.com www.samuel-heath.com

9-1822

16.95 2.45 23.20 21.85 NOTE: Chassis (A) is slightly offset from the product

**US Customer Service** Federal I.D. No. 58-1504682 www.samuel-heath.com/us