



#### SHIPPING WEIGHT

Weight | 1.8 lbs.

Length | 11 in.

Width | 14 in.

Height | 8 in.

#### **FINISH CHART\***

PC | Polished Chrome

SC | Satin Chrome

PB | Polished Brass

SB | Satin Brass

AB | Antique Brass

COP | Polished Copper

ACOP | Antique Copper

ORB | Oil Rubbed Bronze

PN | Polished Nickel

SN | Satin Nickel

MB | Matte Black

AN | Antique Nickel

BN | Black Nickel

PG | Polished Gold

BK | Black

WHT | White

 If selecting "WHT" or "BK" finish replace -XX with code in part number STC-XX. All other finishes replace the -XX in part number STCU-XX.

# THERMATOUCH CONTROL

# TT10-XX

The ThermaTouch Control is a 10" LCD Touchscreen Control used to operate other ThermaSol modules such as Steam Room functions, Light, Sound and Tranquility Visualization, Stereo Audio output and Ethernet connection. The control is approx. 10-2/5" Wide X 7-1/10" High X 2-3/10" Deep. It requires a wall cutout 10-2/5" Wide X 7-1/10" High and must have a clear in wall depth of 3-1/2".

## FEATURES

- Choose and download from a menu of 20 of the most popular Apps; shows, news, weather, video content, music and more
- Fully waterproof, ThermaTouch Plus can be installed anywhere: a shower, bathing area, patio, etc.
- Built-in Bluetooth®
- Ethernet connection
- WiFi-enabled capabilities ensure that users automatically receive any updates to the software right to the controller, in-home after purchase.

#### SPECIFICATIONS

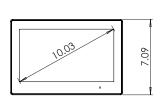
Construction | Acrylic or 6061 Aluminum Controllability | Steam, Light & Sound Audio Out | 1/8" Barrel Jack

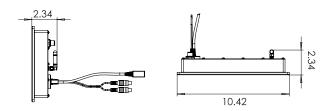
#### • Powered by Android™

- Stereo audio output
- Alexa compatible (Available Summer 2019)
- Date and Time display
- Set steam time and temperature
- Set and control preferences for two users
- Operates: steam, digital shower, light, sound and rain head.

#### Power Supply | ThermaSol PDM (10-8147)

Display | 10" Wide LCD Touch Screen





#### INSTALLATION NOTES

- Refer to ThermaSol installation Instructions Doc No. 81190 for complete instructions.
- Requires wall cut out opening of 10-2/5" Wide X 7-1/10" High X 2-3/10" Deep.
- Use Mud Ring for Tile installation and ThermaTouch Control placement (04-8544).
- Ensure 3-1/2" clearance behind the rear of the control for cable clearance.
- The control should be installed 60" inches from the floor and 6" from any wall and as far away from the steam outlet as possible.



THERMA	LSLSRXX-XX _₀ Serenity Light a	and Sound Rain S	*F System	Rough-In Guide*
		Construction Controllability Function Lights	Signature,	Rain System 6061 Billet Aluminum ThermaTouch, Signatouch .18 High Power LED lights ", 40-80 PSI, 1.8GPM
SQUARE	ROUND			
Lighting 18 special high intensit Full color spectrum- Al Color Changing "Mood Preset Chroma Therap Custom user programm Voice Response Feedba	l on = white light Lighting" y Chakras nable "any color"	<ul><li>Built-</li><li>High-</li><li>Voice</li><li>Bluet</li></ul>	-Channel Hi-Power Mo in Subwoofer frequency Tweeters Response Feedback ooth module audio input	osfet Amplifier
Installation Notes: Overall size is 10.0" SQ or Dia (if approx. 7.00" X 5.75" cutout in t one piece and extends into the c clearance. Use a 3/8" compressi connect to the Rainhead. Use on for any shower connection. Refe sized template and detailed inst	he shower ceiling. The unit is eiling space 7.0" plus plumbi on fitting and a flexible potat ly potable water and approve r to ThermaSol Installation I	s self-contained as ng connection ole waterline to ed plumbing fittings nstructions for a full-	Finish Chart: Select desired finish and re PC = Polished Chrome PB = Polished Brass SB = Satin Brass AB = Antique Brass COP = Polished Copper ACOP = Antique Copper	PPlace XX with code. PN = Polished Nickel SN = Satin Nickel BN = Black Nickel MB = Matte Black AN = Antique Nickel PG = Polished Gold ORB = Oil Rubbed Bronze WHT = White
Product Specification: A self-contained, Light and Soun GPM Max. at 80 PSI and requires				
Shipping Information: Weight13 lbs. Length15 in. Width15 in. Height14 in.	For any further assistance please contact ThermaSol at 800.776.0711 or <u>sales@thermasol.com</u> Visit <u>www.thermasol.com</u> for a complete product definition			
$\begin{array}{c} & & & & \\ & & & & \\ & & & & \\ & & & \\ & & & & & \\ & & & & \\ & & & & \\ & & & & \\ & & & & \\ & & & & \\ & & &$	3 7 7 7 9 7 9 1 1 1 1 1 1 1 1 1 1 1 1 1	7.50 Top of Pipe		Water Supply connection pipe







# SPECIFICATIONS – SteamVection Steam Head

Construction	Brass
Aromatherapy	Integral Reservoir

# Installation Notes:

The steam head should be installed 24 inches from the floor, and 6 inches from any corner, inside the shower only, and as far away from the controller and shower fixtures as possible.

The steam head housing requires a 1-1/8" hole in the shower wall, and must be flush with the finished wall and sealed to the wall to not allow vapor or water behind it. Use  $\frac{1}{2}$ " copper fittings to attach the housing to the steam outlet. See the full steam head housing instructions within your generator installation guide.

# **Product Specification:**

The steam head shall be approximately 1.75" x 1.75" in the square version, and a 1.75" Dia. For the round version. The steam head is made from brass alloy and includes an aromatherapy well.

### **Shipping Information:**

Weight	1 lbs.
Length	9.5 in.
Width	3.5 in.
Height	2.5 in.

For any further assistance please contact ThermaSol at 800.776.0711 or <u>sales@thermasol.com</u>

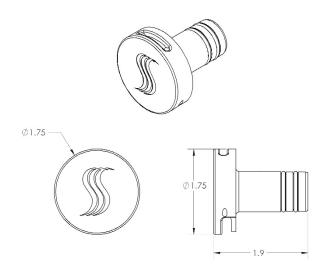
#### Finish Chart:

Select desired finish and replace XX with code. No-Touch Aromatherapy steam head and control finishes.

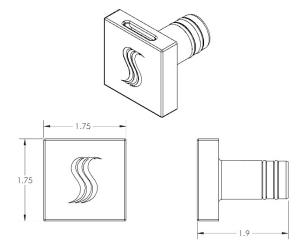
- PC = Polished Chrome SC = Satin Chrome PB = Polished Brass
- SB = Satin Brass AB = Antique Brass
- COP = Polished Copper ACOP = Antique Copper
- MB = Matte Black
- SN = Satin Nickel BN = Black Nickel
- AN = Antique Nickel

PN = Polished Nickel

- PG = Polished Gold
- ORB = Oil Rubbed Bronze
- WHT = White



Round Style



Square Style